

SPS 50000 STIFF BOOM CRANE

IDEAL LIFTING SOLUTION FOR 4 AXLE TRUCKS

v20201

J

TECHNICAL SPECIFICATIONS

Product Description

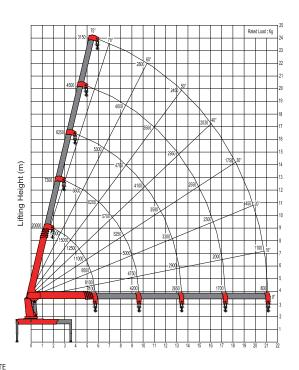
- SANY PALFINGER produces according to European Quality Standards to ensure reliability, performance and safety in the industry
- High tensile strength extension booms to optimize lifting height and working range
- The wide outrigger span ensures stability in all mounting situations
- High safety factor with greater reliability
- Piston pump option for reliability, effiency, and extended lifetime
- Standard package includes
 - Emergency stop button
 - Working light
 - High pressure filter
 - Over-winding stop

Technical Data

Basic Data	SPS 50000C
Rated lifting moment	50 mt
Rated lifting capacity	20000 kg (2.5 m)
Max. outreach	21.2 m
Max. lines of the hook	6
Slewing angle	Continuous
Boom raising angle	0 ~ 75 °
Max. lifting height (the measurement from the ground after the outriggers fully extended)	23.2 m
Length of the boom system (retracted)	6.25 m
Length of the boom system (fully extended)	21.6 m
Boom sections	5
Outrigger span (fully extended)	7250 (mm)
Recommended flow rate	80 ~ 110 L/min
Operating pressure	32 Mpa
Recommended oil tank capacity	300 L
Crane moment (dynamic)	913.8 kNm 93.1 mt
Torsional moment (dynamic)	52.5 kNm 5.4 mt
Crane weight	6800 kg (High seat)

LIFTING CHART

SPS 50000C

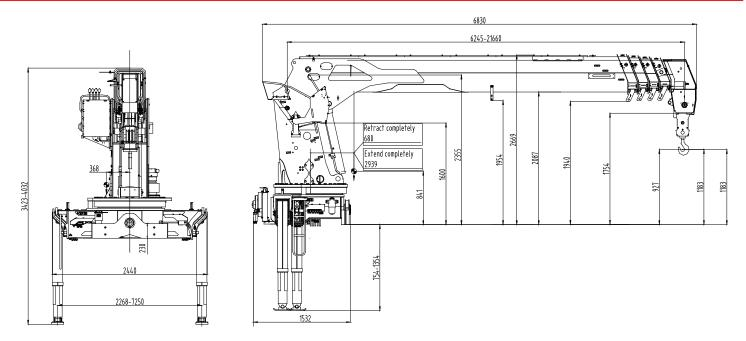


NOTE

The above lifting height and boom angles are based on a straight (unladen) boom. Allowance should be made for boom deflection under laden conditions Lifting capacities must not exceed 85% of tipping load.

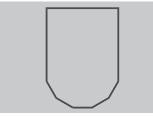
CRANE DIMENSION

SPS 50000C-H



*The actual product dimensions can vary depending on the operational equipment.

FEATURES & OPTIONS



Octagonal Boom Profile - High strength and rigidity due to octagonal cross section



High Tensile Steel

- High Tensile Steel: HG785, SC960 - Able to withstand higher forces
- <u>3</u> <u>8</u> • • •

Overload Protection System - Built-in safety function

- Protects the crane against overloading




Working Light

- Safer operations in dusty and dark
- working conditions
- Optimal visibility for work



High Pressure Filter

- Ensures proper functionality and longer lifetime of crane



Proportional Hydraulic System

- Sensitive and stable controls for precise operation
- Operator is able to ulitize multiple functions simultaneously



Load Indicator

- Provides operators with important information on possible overloading and lifting conditions



Two Speed Winch

 Designed to maximize efficiency
The winch rope speed can be doubled when the load carried is less than half of the maximum load



SANYPALFINGER SPV EQUIPMENT CO.,LTD Huanghe Road 189,Rudong Ecnomic Development Zone 226499,Nantong,China T: 4008-835-318 www.sanypalfinger.com

Cranes shown in the leaflet are partially optional equipped and do not always correspond to the standard version. Country-specific regulations must be observed. Dimensions may vary. Subject to technical changes, errors and translation mistakes.

